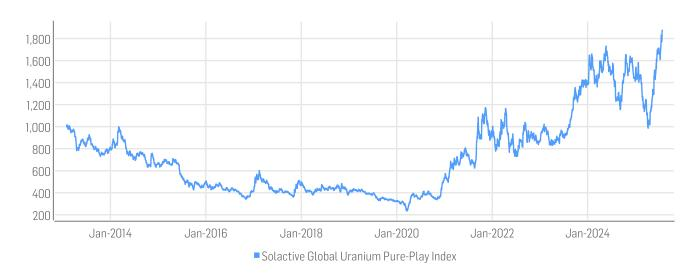


FACTSHEET - AS OF 25-Jul-2025 Solactive Global Uranium Pure-Play Index

DESCRIPTION

The Solactive Global Uranium Pure-Play Index intends to track the price movements of companies where a significant part of the business operations is or is expected to be related to the uranium industry (in particular uranium mining, exploration for uranium, physical uranium investments and technologies related to the uranium industry). Furthermore, companies with an investment focus on the uranium sector are also considered as eligible for inclusion into the index. The Index is a Price Return/Net Total Return/Gross Total Return index and calculated in CAD.

HISTORICAL PERFORMANCE



CHARACTERISTICS

ISIN / WKN	DE000SLA7X33/SLA7X3
Bloomberg / Reuters	/.SOLGUPPP
Index Calculator	Solactive AG
Index Type	Price Return
Index Currency	CAD
Index Members	33

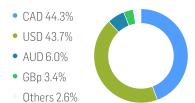
Base Value / Base Date	1000 Points / 31.01.2013
Last Price	1876.19
Dividends	Not included (Price index)
Calculation	9:00 am to 6:00 pm (EST), every 15 seconds
History	Available daily back to 31.01.2013



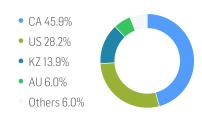
STATISTICS

CAD	30D	90D	180D	360D	YTD	Since Inception
Performance	11.81%	66.03%	20.64%	36.80%	31.21%	87.62%
Performance (p.a.)						5.17%
Volatility (p.a.)	28.16%	36.21%	40.25%	35.90%	39.11%	29.06%
High	1876.19	1876.19	1876.19	1876.19	1876.19	1876.19
Low	1609.47	1142.64	986.61	986.61	986.61	235.71
Max. Drawdown	-6.01%	-6.01%	-36.56%	-40.37%	-37.62%	-76.81%
VaR 95 \ 99				-55.6% \ -86.7%		-42.8% \ -73.3%
CVaR 95 \ 99				-79.9% \ -127.6%		-62.7% \ -99.0%

COMPOSITION BY CURRENCIES



COMPOSITION BY COUNTRIES



TOP COMPONENTS AS OF 25-Jul-2025

Company	Ticker	Country	Currency	Index Weight (%)
CAMECO CORP	CCO CT Equity	CA	CAD	22.03%
NAK KAZATOMPROM AO	KAP LI Equity	KZ	USD	13.95%
OKLO INC	OKLO UN Equity	US	USD	11.33%
SPROTT PHYSICAL URANIUM TRUST	U-U CT Equity	CA	CAD	10.30%
NUSCALE POWER CORP	SMR UN Equity	US	USD	7.59%
NEXGEN ENERGY LTD	NXE CT Equity	CA	CAD	5.07%
CENTRUS ENERGY CORP	LEU UA Equity	US	USD	4.64%
URANIUM ENERGY CORP	UEC UA Equity	US	USD	4.63%
YELLOW CAKE PLC	YCA LN Equity	JE	GBp	3.38%
CGN MINING CO LTD	1164 HK Equity	KY	HKD	2.63%



FACTSHEET - AS OF 25-Jul-2025 Solactive Global Uranium Pure-Play Index

DISCLAIMER

© Solactive AG, 2025. All rights reserved.

The information contained in this factsheet is impersonal, not tailored to the needs of any person, entity or group of persons and for informational purposes only. The information contained herein has been obtained from public sources believed to be reliable, but no representation or warranty, express or implied, is made that such information is accurate or complete and it should not be relied upon as such. The content is provided on an "as is" basis. Solactive AG accepts no responsibility or liability for any errors or for any loss from use of this factsheet or any of the information or data contained herein. In no event shall Solactive AG be liable to any party for any direct, indirect, incidental, exemplary, compensatory, punitive, special or consequential damages, costs, expenses, legal fees, or losses (including, without limitation, lost income or lost profits and opportunity costs) in connection with any use of the factsheets and its content even if advised of the possibility of such damages.

It is not possible to invest directly in an index. Exposure to assets represented by an index is available through investable financial instruments that seek to provide an investment return based on the performance of an index. A decision to invest in any such financial instrument should not be made in reliance on any of the statements set forth in this document. Prospective investors are advised to make an investment in any such financial instrument only after carefully considering the risks associated with investing in such financial instruments, as detailed in an offering memorandum or similar document that is prepared by or on behalf of the issuer of the financial instrument or vehicle.

The financial instruments are not sponsored, promoted, sold or supported in any other manner by Solactive AG nor does Solactive AG offer any express or implicit guarantee or assurance either with regard to the results of using the Index and/or Index trade mark or the Index level at any time or in any other respect. Solactive AG makes no assurance that financial instruments based on the index will accurately track index performance or provide positive investment returns. Solactive AG is not an investment adviser and nothing in this factsheet constitutes a recommendation by Solactive AG to invest capital in financial instruments nor does it in any way represent an assurance or opinion of Solactive AG with regard to any investment in a financial instrument. Inclusion of a security within an index is not a recommendation by Solactive AG to buy, sell, or hold such security, nor is it considered to be investment advice.

Past performance should not be considered as indication or guarantee of any future results. Charts and graphs are provided for illustrative purposes.

This info service is offered exclusively by Solactive AG, Platz der Einheit 1, D-60327 Frankfurt am Main|E-Mail: indexing@solactive.com

"Solactive", "Solactive GBS", "German Index Engineering" and the logo 💵 are registered trademarks of Solactive AG.

The information in this document does not constitute tax, legal or investment advice. The factsheet is proprietary to Solactive AG. Its content may not be modified, reproduced, redistributed or stored in a retrieval system in whole or in part without the prior written consent of Solactive AG.