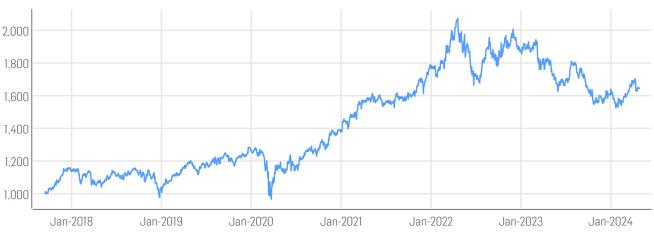


FACTSHEET - AS OF 26-Apr-2024 Solactive North American Listed Global Agriculture Index NTR

DESCRIPTION

0

HISTORICAL PERFORMANCE



Solactive North American Listed Global Agriculture Index NTR

CHARACTERISTICS

ISIN / WKN	SLOHVT
Bloomberg / Reuters	/ .SOLNAAGN
Index Calculator	Solactive AG
Index Type	Net Total Return
Index Currency	CAD
Index Members	29

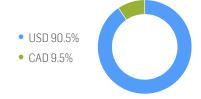
Base Value / Base Date	1000 Points / 15.09.2017
Last Price	1642.19
Dividends	Reinvested
Calculation	9:30am to 4:50pm (EST), every 15 seconds
History	Available daily back to 15.09.2017



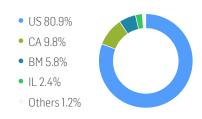
STATISTICS

CAD	30D	90D	180D	360D	YTD	Since Inception
Performance	-2.78%	6.01%	5.89%	-8.94%	2.27%	64.22%
Performance (p.a.)						7.79%
Volatility (p.a.)	14.28%	14.21%	14.50%	14.24%	14.16%	17.71%
High	1703.13	1703.13	1703.13	1809.84	1703.13	2072.97
Low	1626.53	1529.29	1524.85	1524.85	1524.85	967.36
Max. Drawdown	-4.50%	-4.50%	-6.98%	-15.75%	-6.98%	-26.44%
VaR 95 \ 99				-24.5% \ -40.0%		-26.5% \ -46.3%
CVaR 95 \ 99				-33.7% \ -43.8%		-41.9% \ -71.5%

COMPOSITION BY CURRENCIES



COMPOSITION BY COUNTRIES



TOP COMPONENTS AS OF 26-Apr-2024

Company	Ticker	Country	Currency	Index Weight (%)
ARCHER-DANIELS-MIDLAND CO	ADM UN Equity	US	USD	8.85%
GENERAL MILLS INC	GIS UN Equity	US	USD	8.76%
DEERE & CO	DE UN Equity	US	USD	8.49%
CORTEVA INC	CTVA UN Equity	US	USD	8.11%
NUTRIEN LTD	NTR CT Equity	CA	CAD	7.99%
HORMEL FOODS CORP	HRL UN Equity	US	USD	7.62%
ZOETIS INC	ZTS UN Equity	US	USD	7.02%
CF INDUSTRIES HOLDINGS INC	CF UN Equity	US	USD	5.93%
BUNGE LTD	BG UN Equity	BM	USD	5.80%
MOSAIC CO/THE	MOS UN Equity	US	USD	3.83%



FACTSHEET - AS OF 26-Apr-2024 Solactive North American Listed Global Agriculture Index NTR

DISCLAIMER

© Solactive AG, 2024. All rights reserved.

The information contained in this factsheet is impersonal, not tailored to the needs of any person, entity or group of persons and for informational purposes only. The information contained herein has been obtained from public sources believed to be reliable, but no representation or warranty, express or implied, is made that such information is accurate or complete and it should not be relied upon as such. The content is provided on an "as is" basis. Solactive AG accepts no responsibility or liability for any errors or for any loss from use of this factsheet or any of the information or data contained herein. In no event shall Solactive AG be liable to any party for any direct, indirect, incidental, exemplary, compensatory, punitive, special or consequential damages, costs, expenses, legal fees, or losses (including, without limitation, lost income or lost profits and opportunity costs) in connection with any use of the factsheets and its content even if advised of the possibility of such damages.

It is not possible to invest directly in an index. Exposure to assets represented by an index is available through investable financial instruments that seek to provide an investment return based on the performance of an index. A decision to invest in any such financial instrument should not be made in reliance on any of the statements set forth in this document. Prospective investors are advised to make an investment in any such financial instrument only after carefully considering the risks associated with investing in such financial instruments, as detailed in an offering memorandum or similar document that is prepared by or on behalf of the issuer of the financial instrument or vehicle.

The financial instruments are not sponsored, promoted, sold or supported in any other manner by Solactive AG nor does Solactive AG offer any express or implicit guarantee or assurance either with regard to the results of using the Index and/or Index trade mark or the Index level at any time or in any other respect. Solactive AG makes no assurance that financial instruments based on the index will accurately track index performance or provide positive investment returns. Solactive AG is not an investment adviser and nothing in this factsheet constitutes a recommendation by Solactive AG to invest capital in financial instruments nor does it in any way represent an assurance or opinion of Solactive AG with regard to any investment in a financial instrument. Inclusion of a security within an index is not a recommendation by Solactive AG to buy, sell, or hold such security, nor is it considered to be investment advice.

Past performance should not be considered as indication or guarantee of any future results. Charts and graphs are provided for illustrative purposes.

This info service is offered exclusively by Solactive AG, Platz der Einheit 1, D-60327 Frankfurt am Main|E-Mail: indexing@solactive.com

"Solactive", "Solactive GBS", "German Index Engineering" and the logo 📲 are registered trademarks of Solactive AG.

The information in this document does not constitute tax, legal or investment advice. The factsheet is proprietary to Solactive AG. Its content may not be modified, reproduced, redistributed or stored in a retrieval system in whole or in part without the prior written consent of Solactive AG.