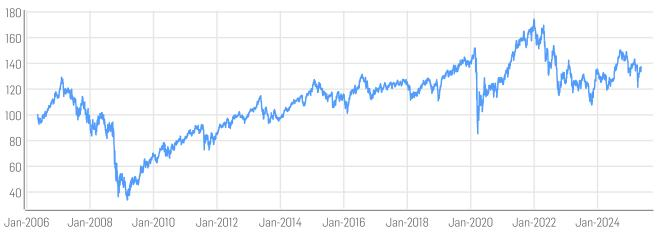


FACTSHEET - AS OF 16-May-2025 Solactive GBS North America Real Estate USD Index PR

DESCRIPTION

The Solactive GBS North America Real Estate Index PR is based on the Solactive GBS North America All Cap Index. The index intends to track the performance of the all cap segment in North America. All index components need to be classified in the Real Estate Development or Real Estate Investment Trusts industry. It is calculated as a price return index in USD and weighted by free-float market capitalization.

HISTORICAL PERFORMANCE



Solactive GBS North America Real Estate USD Index PR

CHARACTERISTICS

ISIN / WKN	DE000SL0BG96 / SL0BG9
Bloomberg / Reuters	-/.SNAREUP
Index Calculator	Solactive AG
Index Type	Price Return
Index Currency	USD
Index Members	138

Base Value / Base Date	100 Points / 08.05.2006
Last Price	137.57
Dividends	Not included
Calculation	9:00 am to 10:50 pm (CET), every 15 seconds
History	Available daily back to 08.05.2006

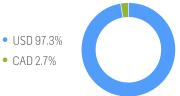


STATISTICS

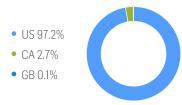
USD	30D	90D	180D	360D	YTD	Since Inception
Performance	5.81%	-1.31%	-3.48%	7.59%	1.45%	37.57%
Performance (p.a.)						1.69%
Volatility (p.a.)	15.11%	23.61%	20.26%	17.46%	21.35%	27.21%
High	137.57	143.36	149.12	150.37	143.36	174.30
Low	129.35	121.56	121.56	121.56	121.56	33.85
Sharpe Ratio*	6.27	-0.40	-0.55	0.20	-0.02	-0.10
Max. Drawdown	-2.25%	-15.21%	-18.48%	-19.16%	-15.21%	-73.80%
VaR 95 \ 99				-31.7% \ -50.5%		-36.7% \ -84.3%
CVaR 95 \ 99				-44.7% \ -68.4%		-67.8% \ -132.8%

COMPOSITION BY CURRENCIES

• CAD 2.7%



COMPOSITION BY COUNTRIES



TOP COMPONENTS AS OF 16-May-2025

Company	Ticker	Country	Currency	Index Weight (%)
PROLOGIS INC	PLD UN Equity	US	USD	6.80%
AMERICAN TOWER CORP	AMT UN Equity	US	USD	6.64%
WELLTOWER INC	WELL UN Equity	US	USD	6.34%
EQUINIX INC	EQIX UW Equity	US	USD	5.65%
DIGITAL REALTY TRUST INC	DLR UN Equity	US	USD	3.81%
SIMON PROPERTY GROUP INC	SPG UN Equity	US	USD	3.54%
REALTY INCOME CORP	O UN Equity	US	USD	3.33%
PUBLIC STORAGE	PSA UN Equity	US	USD	3.24%
CROWN CASTLE INC	CCI UN Equity	US	USD	2.95%
CBRE GROUP INC	CBRE UN Equity	US	USD	2.61%



FACTSHEET - AS OF 16-May-2025 Solactive GBS North America Real Estate USD Index PR

DISCLAIMER

© Solactive AG, 2025. All rights reserved.

The information contained in this factsheet is impersonal, not tailored to the needs of any person, entity or group of persons and for informational purposes only. The information contained herein has been obtained from public sources believed to be reliable, but no representation or warranty, express or implied, is made that such information is accurate or complete and it should not be relied upon as such. The content is provided on an "as is" basis. Solactive AG accepts no responsibility or liability for any errors or for any loss from use of this factsheet or any of the information or data contained herein. In no event shall Solactive AG be liable to any party for any direct, indirect, incidental, exemplary, compensatory, punitive, special or consequential damages, costs, expenses, legal fees, or losses (including, without limitation, lost income or lost profits and opportunity costs) in connection with any use of the factsheets and its content even if advised of the possibility of such damages.

It is not possible to invest directly in an index. Exposure to assets represented by an index is available through investable financial instruments that seek to provide an investment return based on the performance of an index. A decision to invest in any such financial instrument should not be made in reliance on any of the statements set forth in this document. Prospective investors are advised to make an investment in any such financial instrument only after carefully considering the risks associated with investing in such financial instruments, as detailed in an offering memorandum or similar document that is prepared by or on behalf of the issuer of the financial instrument or vehicle.

The financial instruments are not sponsored, promoted, sold or supported in any other manner by Solactive AG nor does Solactive AG offer any express or implicit guarantee or assurance either with regard to the results of using the Index and/or Index trade mark or the Index level at any time or in any other respect. Solactive AG makes no assurance that financial instruments based on the index will accurately track index performance or provide positive investment returns. Solactive AG is not an investment adviser and nothing in this factsheet constitutes a recommendation by Solactive AG to invest capital in financial instruments nor does it in any way represent an assurance or opinion of Solactive AG with regard to any investment in a financial instrument. Inclusion of a security within an index is not a recommendation by Solactive AG to buy, sell, or hold such security, nor is it considered to be investment advice.

Past performance should not be considered as indication or guarantee of any future results. Charts and graphs are provided for illustrative purposes.

This info service is offered exclusively by Solactive AG, Platz der Einheit 1, D-60327 Frankfurt am Main|E-Mail: indexing@solactive.com

"Solactive", "Solactive GBS", "German Index Engineering" and the logo 💵 are registered trademarks of Solactive AG.

The information in this document does not constitute tax, legal or investment advice. The factsheet is proprietary to Solactive AG. Its content may not be modified, reproduced, redistributed or stored in a retrieval system in whole or in part without the prior written consent of Solactive AG.